Dynell® The power league.

The allelectric GPU

DEM 045-090 84.5-193 kWh



The all-electric GPU

Ground Support

Discover the future of green aviation ground support equipment.

"The best way to predict the future is to create it."

Peter Drucker

Dynell stands for: dynamic, electrical, electrifying – and that is exactly what we are. The company was founded with the goal to revolutionize the supply of ground support equipment and to set new standards in the field of power supply for aircrafts. The core of Dynell is the team, with its high degree of pioneering spirit, teamwork and commitment.

The innovative product range includes efficient battery and diesel-driven ground power units, a completely new concept for solid-state ground power units and all kinds of connection systems such as cable coils and pit systems. AC and DC chargers for GSE equipment complete the Dynell portfolio.

Empower a CO,-free future with Dynell's all-electric mobile ground power unit. The latest battery design combined with innovative solid-state technology provides green 400 Hz and 28 VDC power wherever needed at non electrified places.

Battery vs. Diesel engine

> **Zero emission** - Air pollution from carbon dioxide and nitrogen oxides is a thing of the past and carbon monoxide poisoning no longer poses a risk.

Minimal noise - Battery units produce less noise and can also be used inside without ear protection.

→ Low maintenance – Removing the engine also means eliminating all associated maintenance requirements.

The highly efficient solid-state GPU marks the first step towards a greener airport. However, we are committed to a sustainable future and to reducing carbon emissions at airports, also in non-electrified places – the key: battery powered solutions by the power league.

— DIM

The Dynell Inverter Module (DIM) is the core element of the allelectric GPU. One DIM contains all the electronic components to transform the DC voltage from the battery into 400 Hz.

Highlights:

- All-in-one system: combines the functions of an inverter and a rectifier in a single module
- Each DIM is compatible with any Dynell unit, reducing the need for multiple spare parts
- Maintenance-free modules: fully automated configuration that requires no manual intervention
- Plug-and-play system: DIMs can be easily replaced in less than a minute
- Utilizes the latest semiconductor technology, enabling redundant operation and efficiency of up to 99%
- Compact and small design with a weight of only 9 kg per DIM
- Scalable from 22.5 up to 90 kVA, allowing for easy upgrades or downgrades



Batteries

The batteries are based on state-of-the-art Li-ion technology with high energy density for demanding industrial applications. The battery pack is designed in accordance with the highest safety and quality requirements; it is fully CE marked and manufactured in Europe.

Highlights:

- Higher performance in a compact design double the energy density compared to LFP batteries
- Renowned European manufacturer
- Recyclable



Dynell

Dynell

Our product highlights

Modularity and scalability

A modular and clearly structured layout allows easy and safe access to all areas of the unit. The design concept enables flexible adaptations to changing requirements. The nominal output power of one DIM is 22.5 kVA and the capacity of one battery is either 84.5 or 96.5 kWh. This allows scalable output power of one unit in steps of 22.5 kVA up to 90 kVA and storage capacity between 84.5 and 193 kWh. In case of unexpected changes in power requirements in the future, the output power and capacity can be easily adapted upwards or downwards.



Efficiency

The efficiency of up to 99% of one DIM module leads to an overall output efficiency of 97% from low load to full load. This enables the most efficient use of battery capacity and extends the operation time before recharging is required.



Individuality and extras

The plug storage is at an ergonomic height, where the plug's position is monitored by the system. If not properly stowed, the drawbar is fixed in the parking position and the GPU cannot be towed away. Different lights can be mounted on the roof to visualize various states of the all-electric GPU, according to local airport standards. Optionally, charging via 400 Hz is possible and existing infrastructure can be used to recharge the unit.



Central control and remote access

The modular Dynell PLC in combination with a touch display is built for the most demanding conditions. A modern and clearly designed user interface allows easy operation and the best overview of all information. The messages are displayed in plain text and are provided with a detailed description and problem solution. All Dynell units are equipped with a data/GPS module for quick and easy support in case of an error. Software updates are possible via remote access, laptop, or USB flash drive.



Reliability and MTTR

For Dynell, mean time to repair (MTTR) is more than just a number. The carefully thought-out modular GPU concept is based on multiply used components which can be easily exchanged. The spare parts inventory can be reduced accordingly. In most cases, system faults only lead to partial shutdowns, and operation with reduced power is possible.

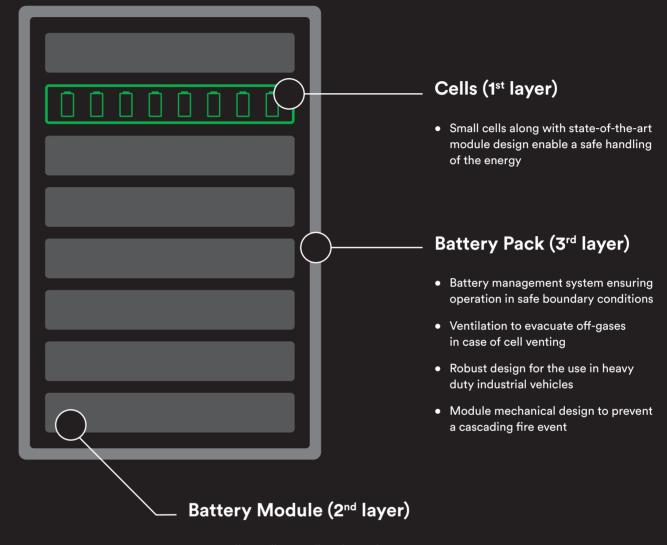


Smart services

Cloud solutions provide a fully customizable telematics system according to customer requirements, including GPS tracking, battery charge status, running hours and many more. The system also contains a fleet management with status reports and predictive maintenance service.



Battery safety



 No cell to cell cascading thermal runaway with passing IEC 62619 propagation test

An industrial-grade battery pack with high energy density – designed to replace diesel engines.

- State-of-the-art Li-ion technology
- Integrated liquid cooled/heated channels to optimize battery performance and battery lifetime
- High focus on uncompromising system safety
- CE marked with industrial battery compliance (EN 62485-5, EN 62485-6, EN 62619, UN 38.3, ISO 13849-1, ISO 13849-2)



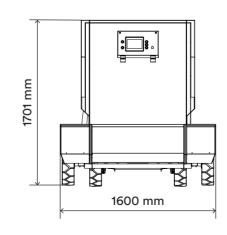


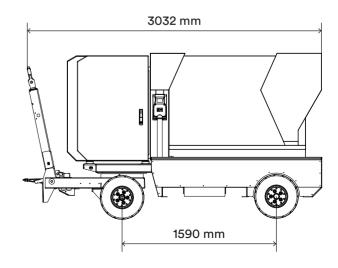


A 7" touchscreen with simple and structured layout and up to five pushbuttons allows easy and efficient handling.

Weight DEM 045-090

	84.5 kWh	96.5 kWh	169 kWh	193 kWh
DEM 045	1759 kg	1834 kg	2312 kg	2362 kg
DEM 090	1777 kg	1852 kg	2330 kg	2480 kg





10

Technical data - all-electric GPU DEM 045-090

Onboard charger Frequency 50/60 Hz +/- 5% Voltage 3/N/PE AC 230/400 V (other voltage levels on request) 40/80 kW Power Power factor 0.99 63/125 A Current Current distortion ≤ 5% Efficiency > 95.5% **Battery** Installed energy 84.5/96.5/169/193 kWh Charging time 84.5 kWh/96.5 kWh - 1 charger (40 kW) ~ 2 hours/2 charger (80 kW) ~ 1 hour 169 kWh/193 kWh – 1 charger (40 kW) ~ 4 hours/2 charger (80 kW) ~ 2 hours Li-ion NMC Technology Inverter - output 45-90 kVA (other output power on request) Power Voltage 3 × 200/115 V Frequency 400 Hz Efficiency > 97% Load power factor 0.6 lagging/inductive to 0.95 leading/capacitive Static voltage regulation < 0.5% 1.414 +/- 3% Crest factor Phase angel symmetry 120° +/- 1° for balanced load 120° +/- 2° for 30% unbalanced load < 1% Total harmonic content Protection Protection class IP 55 - electronic components Input/output Short circuit protection Over and under voltage Overload protection General No break power transfer Over-temperature protection Battery Cell safe temperatures supervision Cell safe overcurrent supervision Cell safe overvoltage and undervoltage supervision **HVIL** supervision

According to ISO 6858:2017 Type 1

Ambient conditions				
Operating temperature	-20° C – +50° C (with discharge and charge power limitations)			
Relative humidity	Up to 95%			
Noise level	< 65 dB (A) at 1 m			
Product				
Mean-time to repair	< 5 min			
Colours	RAL 9002 and RAL 9004			
Materials	Stainless steel, aluminium, steel			
Standard Features	Full rubber tyres and torsion trailer axles			
	Using the unit while charging (pass-through charging)			
	7" touchscreen and up to five pushbuttons			
	Large cable trays and forklift pockets			
	Remote assistance			
Options	Leakage current supervision	Charging with 400 Hz		
	Broken neutral supervision	Drive away lock		
	Beacon & indication lights	Heating/cooling		
	Neutral voltage supervision	Smart services		
	Protective isolation (DFS 400 – 4 kV)	Telematic system		
28 VDC output (option)				
Nominal output voltage / current	28 VDC/600 A (800 A) continuously			
Static regulation (not fully loaded)	1%			
Overload capacity	2500 A for 5 sec. / 2000 A for 10 sec. / 1500 A for 90 sec.			
Versions	Simultaneous and non-simultaneous op	Simultaneous and non-simultaneous operation		
Current limitation	Configurable			
Standards				
ISO 6858:2017	Aircraft – Ground support electrical supplies – General requirements			
EN 2282	Characteristics of aircraft electrical supplies			
EN 1915-1&2	Aircraft ground support equipment – General requirements			
DFS 400	Spezification for 400 Hz aircraft ground power supply			
MIL-STD-704F	Department of defense interface standard: Aircraft electric power characteristics			
SAE ARP 5015	Ground Equipment – 400 Hz Ground Power – Performance requirements			
EN 61000-6-2	Electromagnetic compatibility (EMC) – Immunity			
EN 61000-6-4	Electromagnetic compatibility (EMC) – Emission			
EN 12312-20	Aircraft ground support equipment – Specific requirements			
UN 38.3	Certified battery system for transportation			
EN 62619:2017	Safety requirements for batteries			
EN 62485-5:2021	Safety requirements for secondary batteries and battery installations			

Safety requirements for secondary batteries and battery installations



EN 62485-6:2021

For more details visit dynell.at

Overload

Based on a balanced mix of knowledge, experience and innovation, we design, build, distribute and maintain aviation ground support and charging equipment. Our ground-breaking ideas generate the greatest possible customer value for future markets around the globe.

Dynell GmbH Mistelbacher Str. 17 4613 Mistelbach bei Wels, Austria +43 7243 21821-0 office@dynell.at

